### **MACHINING**

### **Turning**

**Basic turning work** 

#### I. Assess the truth of the statements.

The blank for turning usually has a rotary shape. TRUE / FALSE

We clamp the rotary blank in the chuck. TRUE / FALSE

We ensure the strength of the clamping with an Allen key. TRUE / FALSE

If the blank is square, we clamp it in the knife head. TRUE / FALSE

The lathe knife moves perpendicular to the axis of the shaft. TRUE / FALSE

Face alignment is the first work operation when turning a shaft. TRUE / FALSE

#### II. Make the correct pairs.

The tip of the tailstock serves ...

... for the production of the centering hole.

The tip of the tailstock is clamped ...

... normalized depressions.

The workpiece is clamped ...

... into the quill of the tailstock.

When aligning the face, ...

... 4 positions for clamping the tool.

The chuck has ...

... to support the workpiece.

The centering drill is used ...

... in the chuck.

Centering wells are ..

... is called feed.

The knife head has ...

... 3 or 4 jaws.

The movement of the knife during turning ...

... the workpiece is clamped with a small offset.






# **Turning**

**Basic turning work** 

### III. Name the types of activities in the pictures (choose the name from the database below).









Face alignment

Clamped centering drill

First touch of the tool

Clamping the workpiece







# **Turning**

**Basic turning work** 

### IV. Name the types of activities in the pictures.









Knife for knocking off the edge

Turning the shaft diameter

Drilling a centering hole

Supporting the workpiece to the tailstock tips





## **MACHINING**

### **Turning**

**Basic turning work** 

V.	Assess	the	truth	of the	statements.

VI. Photo credits: STEP IN partnership

VII. Notes:

STEP IN to the online world/virtual learning, Facilitation of access to Vocational practice through online teaching at secondary technical schools

The project is co-financed by the European Union, ERASMUS+ programme.

Contract number: 2020-1-SK01-KA226-VET-094400

The European Commission's support for the production of this material does not constitute an endorsement of the contents, which reflect the views only of the authors, and the Commission cannot be held responsible for any use which may be made of the information contained therein.

**STEP IN project in partnership with:** 













